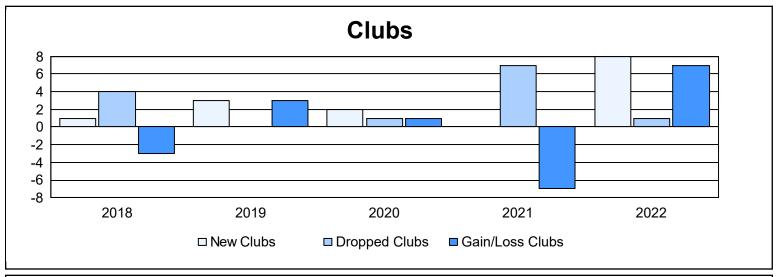
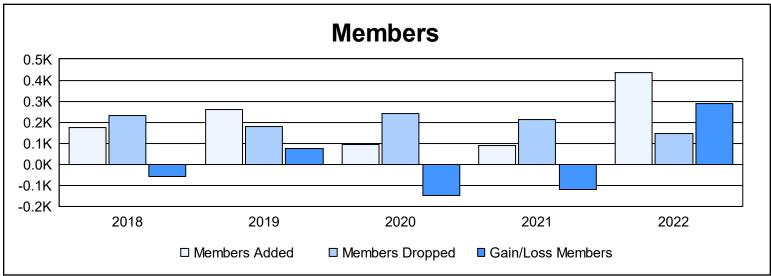
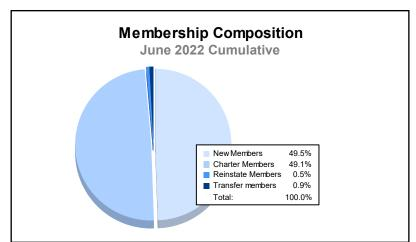
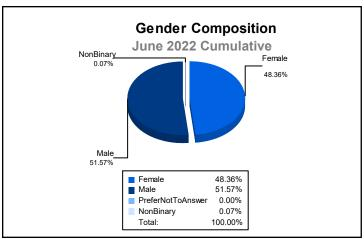
District LB 2 As of June 2022 Cumulative

Year	New Clubs	Dropped Clubs	Gain/ Loss Clubs	New Members	Charter Members	Reinstate Members	Transfer Members	Total Member Added	Total Members Dropped	Gain/ Loss Members
2017-2018	1	4	-3	147	22	6	0	175	232	-57
2018-2019	3	0	3	185	63	8	2	258	181	77
2019-2020	2	1	1	26	57	13	0	96	243	-147
2020-2021	0	7	-7	76	1	10	4	91	213	-122
2021-2022	8	1	7	215	213	2	4	434	144	290
Average	3	3	0	130	71	8	2	211	203	8









MBR0065 Page 2 of 2 6/8/2023 7:57:00AM